

### **Key Features & Benefits**

- Provides ideal lighting for industrial, manufacturing and warehousing
- Reduces energy consumption by over 50% on traditional lighting
- Up to 100lm/w+ efficiency
- IP20 rated
- Fit & Forget 5 Year Warranty
















## **LED Recessed Halo Panel Light**





Our 1200\*600 High Output Halo Panel luminaire provides an energy efficient replacement for all traditional ceiling tile fittings, such as 4x36W 1200\*600 fluorescent CAT 2 fittings often found in offices, corridors and other types of buildings with recessed grid type ceilings.

This pioneering technology usually achieves energy savings of at least 50% over conventional light sources, whilst maintaining the same lux levels. With up to 50,000 hour life span this provides a maintenance free solution for difficult applications where changing luminaires can either be hazardous or expensive.

This product is covered by our industry leading CEMA Lighting Five Year Fit and Forget Warranty.

#### Applications

- Offices
- **Amenity Areas**
- Walkways
- Manufacturing
- **Reception Areas**
- **Preparation Areas**
- Corridors
- Conference Rooms

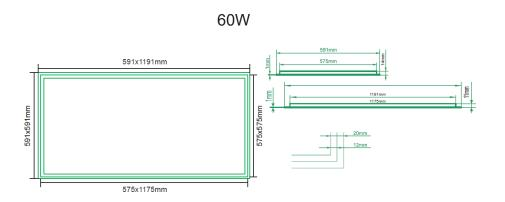
#### Optional Extras

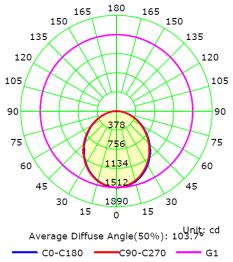
- 3 Hour Emergency Battery Back Up
- Motion Sensor





Commercial and Industrial Lighting Specialists





Size Diagram

Photometric Curve Diagram

# **LED Recessed Halo Panel Light**

### **Technical Specification**



Product Code	503-12-033-060
Wattage (W)	60W
IP Rating	IP20
Luminous Output	6,000
Lumens Per Watt	>100±5%
Lifespan (up to)	50,000
Colour Temp	3,000K - 6,000K
CRI	>80
Input Voltage	170-265V
Working Temp	-25°C to 60°C
Beam Angle	120°
Power Factor	>0.9
Dimensions (mm)	591*1191









